

- COTTON
- COCUDAKL
- KAPAS

Kedia Stock & Commodities Research Pvt. Ltd.





Cotton Complex

Commodity	Expiry	Open	High	Low	Close	% Change
COTTONCANDY	30-Sep-24	57100.00	57250.00	57100.00	57200.00	0.26
COCUDAKL	20-Sep-24	3,281.00	3,298.00	3,252.00	3,287.00	0.00
COCUDAKL	20-Dec-24	2,911.00	2,935.00	2,893.00	2,920.00	-0.07
		\				
KAPAS	30-Apr-25	1,588.50	1,596.00	1,585.00	1,593.50	0.35

International Rates

Commodity	Price	Open	High	Low	% Chg
US COTTON	70.19	70.28	70.28	70.03	-0.34
ZCE COTTON	13405.00	13340.00	13500.00	13315.00	1.21
ZCE COTTON YARN	18995.00	18895.00	19100.00	18890.00	1.04
USDINR	83.83	83.95	83.83	83.94	0.18


Cotton prices edged up by 0.26%, settling at ₹57,200, as concerns over reduced acreage in the current Kharif cropping season provided support. The Cotton Association of India (CAI) reported a significant decrease in cotton acreage, down by around 9% to 110.49 lakh hectares compared to 121.24 lakh hectares in the same period last year. The CAI expects the total acreage for this year to be around 113 lakh hectares, a notable drop from 127 lakh hectares in the previous year. This decline is primarily due to farmers shifting to other crops, driven by lower yields and the high cost of production. Further tightening of the cotton balance sheet is anticipated for next year, primarily due to increased exports to Bangladesh, which have surged from 15 lakh bales to 28 lakh bales due to strong demand. India's cotton production and consumption for 2023-24 are both estimated at around 325 lakh bales. The country is expected to export 28 lakh bales and import 13 lakh bales, with the 15 lakh bales gap being filled by last year's stocks. As of now, spinning mills hold 25 lakh bales in stock, while ginners and the Cotton Corporation of India have 15 lakh and 20 lakh bales, respectively. With another 10 lakh bales expected during August-September, around 70 lakh bales are available for consumption until September 30. Any delays in the new crop could tighten the supply situation for mills. Technically, the cotton market is experiencing short covering, with open interest remaining unchanged. Cotton prices are currently supported at ₹57,110, with a potential test of ₹57,030 if this level is breached. On the upside, resistance is expected at ₹57,260, and a move above this could see prices testing ₹57,330.

Disclaimer: http://bit.ly/2ziDavw

kediaadvisory.com











Spot Rates

Commodity	Location	Price	% Chg
29 mm Cotton	राजकोट	27,238.65	-0.25
29 mm Cotton	कादी	27,130.20	-0.44

Open Interest Snapshot

Commodity	Expiry	% Change	% Oi Change	Oi Status
COTTONCANDY	30-Sep-24	0.26	0.00	Short Covering

Technical Chart



BUY COTTONCANDY SEP @ 57000 SL 56700 TGT 57500-57800. MCX

Trading Levels


Commodity	Expiry	Close	R2	R1	PP	\$1	\$2
COTTONCANDY	30-Sep-24	57200.00	57330.00	57260.00	57180.00	57110.00	57030.00

Disclaimer: http://bit.ly/2ziDavw











Spot Rates

Commodity	Location	Price	% Chg
Cotton Seed Oilcake	आकोला	3,110.45	-0.44
Cotton Seed Oilcake	कादी	3,160.70	-0.1

Open Interest Snapshot

Commodity	Expiry	% Change	% Oi Change	Oi Status
COCUDAKL	20-Sep-24	0.00	1.13	Fresh Selling
COCUDAKL	20-Dec-24	-0.07	10.14	Fresh Selling

Technical Chart



SELL COCUDAKL SEP @ 3320 SL 3360 TGT 3260-3220. NCDEX


Trading Levels

Commodity	Expiry	Close	R2	R1	PP	\$1	\$2
COCUDAKL	20-Sep-24	3,287.00	3325.00	3279.00	3279.00	3260.00	3233.00
COCUDAKL	20-Dec-24	2,920.00	2958.00	2916.00	2916.00	2897.00	2874.00

Disclaimer: http://bit.ly/2ziDavw













Spot Rates

Commodity	Location	Price	% Chg
Kapas	राजकोट	1,544.25	-0.63
Kapas	कादी	1,524.85	0

Open Interest Snapshot

Commodity	Expiry	% Change	% Oi Change	Oi Status
KAPAS	30-Apr-25	0.35	1.00	Fresh Buying

Technical Chart



SELL KAPAS APR @ 1595 SL 1610 TGT 1580-1570. NCDEX

Trading Levels


Commodity	Expiry	Close	R2	R1	PP	\$1	\$2
KAPAS	30-Apr-25	1,593.50	1603.00	1599.00	1592.00	1588.00	1581.00

Disclaimer: http://bit.ly/2ziDavw

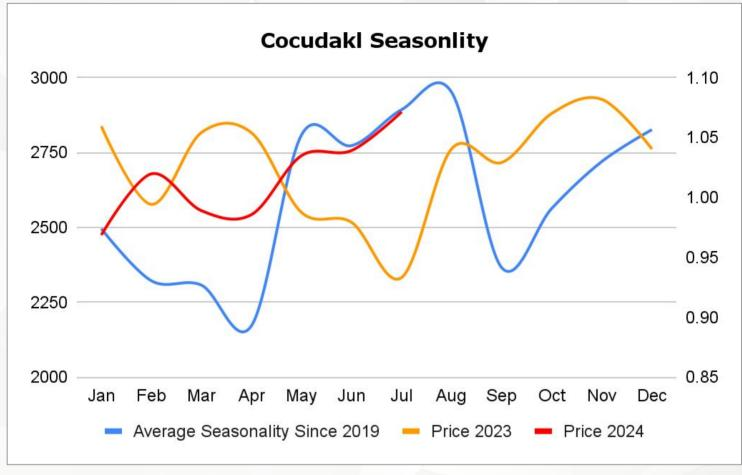


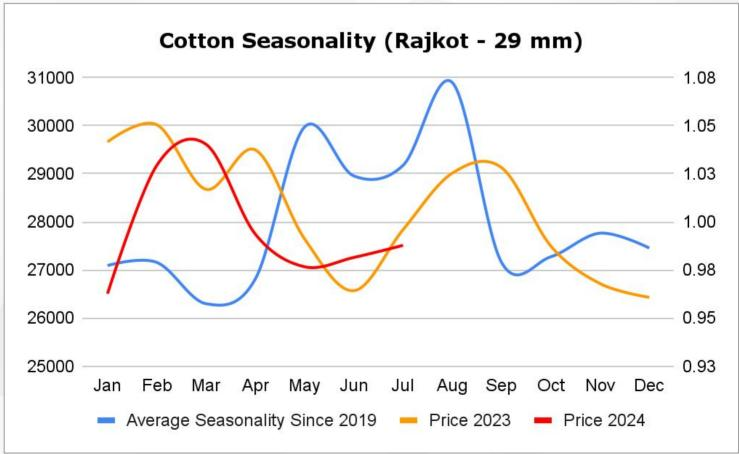












Disclaimer: http://bit.ly/2ziDavw

in @kediaadvisory

/kediaadvisory





This Report is prepared and distributed by Kedia Stocks & Commodities Research Pvt Ltd. Our SEBI REGISTRATION NUMBER - INH000006156. for information purposes only. The recommendations, if any, made herein are expressions of views and/or opinions and should not be deemed or construed to be neither advice for the purpose of purchase or sale through KSCRPL nor any solicitation or offering of any investment /trading opportunity. These information/opinions/ views are not meant to serve as a professional investment guide for the readers. No action is solicited based upon the information provided herein. Recipients of this Report should rely on information/data arising out of their own investigations. Readers are advised to seek independent professional advice and arrive at an informed trading/investment decision before executing any trades or making any investments. This Report has been prepared on the basis of publicly available information, internally developed data and other sources believed by KSCRPL to be reliable. KSCRPL or its directors, employees, affiliates or representatives do not assume any responsibility for or warrant the accuracy, completeness, adequacy and reliability of such information/opinions/ views. While due care has been taken to ensure that the disclosures and opinions given are fair and reasonable, none of the directors, employees, affiliates or representatives of KSCRPL shall be liable for any direct, indirect, special, incidental, consequential, punitive or exemplary damages, including lost profits arising in any way whatsoever from the information/opinions/views contained in this Report. The possession, circulation and/or distribution of this Report may be restricted or regulated in certain jurisdictions by appropriate laws. No action has been or will be taken by KSCRPL in any jurisdiction (other than India), where any action for such purpose (s) is required. Accordingly, this Report shall not be possessed, circulated and/ or distributed in any such country or jurisdiction unless such action is in compliance with all applicable laws and regulations of such country or jurisdiction. KSCRPL requires such a recipient to inform himself about and to observe any restrictions at his own expense, without any liability to KSCRPL. Any dispute arising out of this Report shall be subject to the exclusive jurisdiction of the Courts in India.



KEDIA STOCKS & COMMODITIES RESEARCH PVT LTD

Mumbai, India

SEBI REGISTRATION NUMBER - INHO00006156

For more details, please contact: +91 93234 06035 / 96195 51022

Email: info@kediaadvisory.com

Regd.Off.: 1, 2, 3 & 4, 1st Floor, Tulip Bldg, Flower Valley Complex, Khadakpada Circle, Kalyan-(W), Mumbai-421301